


### **AC/DC Switching Power Supply** DA120-1000SXXG1N4 Series





#### **Typical Features**

- ◆ Wide input voltage range:85-900VAC
- No-load power consumption≤1W
- ◆ Transfer efficiency (typ. 89%)
- ◆ Switching frequency: 65KHz
- ◆ Protection: Short Circuit, Over Current, Over Voltage
- ◆ Isolation voltage: 4000VAC
- ◆ Meet CE, RoHS Test Standard
- ◆Designed for coal mine electrical equipment



#### **Application Field**

DA120-1000SXXG1N4 Series---- is a special high-voltage power supply designed and developed by Aipu for customers specifically for coal mine electrical customers, with regard to equipment power supply safety, convenient installation, reliable application, technological innovation and other development requirements. This series of power supplies have the advantages of global input voltage range, low ripple, low temperature rise, low power consumption, high efficiency, high reliability, and high safety isolation. This series of products can be widely used in coal mine monitoring and security industries and other occasions.

Tvp	cal	Proc	luct	List

			Outp	Output Specification				Ripple&	Efficiency@
Cer tif icat e	Part No.	Power	Voltage 1	Current 1	Voltage 2	Current 2	Capacitive Load, 330Vac (Typical)	Noise 20MHz (Max)	Full Load 220Vac (Typical)
		(W)	Vo1(V)	lo1(m A)	Vo2(V)	lo2(m A)	u F	mVp-p	%
	DA120-1000S24G1N4	120	24	5000	-	-	5000	120	88
	DA120-1000S28G1N4	120	28	4300	-	-	3000	150	88
/	DA120-1000S35G1N4	122.5	35	3500	-	-	2000	150	89
	DA120-1000S48G1N4	120	48	2500	-	-	2000	150	90

Note 1: Due to space limitations, above is only a part of our product list, please contact our sales team for more items.

Note 2:."\*" is model under developing.

Note 3: The typical output efficiency is based on that product is full loaded and burned-in after half an hour.

Note 4: The fluctuation range of full load efficiency(%,TYP) is ±2%, full load output efficiency= total output power/module's input power.

Ir	۱b	ut	S	b	е	Ci	tı	ca	tı	0	ī
	-1-										

Item	Operating Condition	Min.	Тур.	Max.	Unit	
Input Voltage Range	AC Input	85	330	900	VAC	
	DC Input	-	-	-	VDC	
Input Frequency Range	-	47	50	63	Hz	
Input Current	100VAC	/	/	2.5	А	
	330VAC	/	/	1.0		

Version: A/4



# AC/DC Switching Power Supply DA120-1000SXXG1N4 Series





	330VAC	/	/	130	
Surge Current	660VAC	/	/	270	
	900VAC	/	/	360	
Leakage Current	-	0.5mA TYP/230VAC/50Hz			
Remote Control	-	Not available			
Hot plug	-	Unavailable			
External Input Fuse	-	6A/1000VAC, Necessary			

External Input Fuse	-	6A/1000VAC, Necessary			
utput Specification					
ltem	Operating Condition	Min.	Тур.	Max.	Unit
Voltage Accuracy	Full input voltage Range, Any load	-	±2.0	±3.0	%
Line Regulation	Nominal Load	-	-	±1.0	%
Load Regulation	Nominal input Voltage, 20%~100% load	-	-	±2.0	%
No load power	Input 330VAC	-	-	4.0	
consumption	Input 900VAC	-	-	1.0	W
	Single Output	0	-	-	
Minimum load	Positive Negative Dual output common ground	-	-	-	%
	Positive Negative Dual output isolated	-	-	-	
Turn-on Delay Time	Nominal input voltage, full load	-	1000	-	mS
Danie a Willaldia a Tiara	Input 330VAC (full load)	-	150	-	0
Power-off Holding Time	Input 660VAC (full load)	-	350	-	mS
Dynamic	25%~50%~25%	Overs	%		
Response	50%~75%~50%	Reco	overy time(mS): ≤5.	0	mS
Output Overshooting			≤10%Vo		%
Short Circuit Protection	Full input voltage range	Conti	ry	Hiccup	
Drift Coefficient	-	-	±0.03%	-	%/°C
Over Current Protection	Input 330VAC	≥110	0% Io, Self-recovery	1	Hiccup
	Output 24VDC		≤35		
Over Voltage Protection	Output 28VDC		≤42		VDC
	Output 35VDC		≤45		
Ripple & Noise	-	-	50	150	mV

Version: A/4 Date: 2020-07-17

Page 2 of 6



# AC/DC Switching Power Supply DA120-1000SXXG1N4 Series







Note: Ripple& Noise is tested by Twisted Pair Method, details please see Ripple& Noise Test at back.

Item	Operating Condition	Min.	Тур.	Max.	Unit		
Switching Frequency	-	-	65	-	KHz		
Operating Temperature	-	-25	-	+70	96		
Storage Temperature	-	-40	-	+85	_ ℃		
Soldering Temperature	Wave-soldering	260±4°C, timing 5-10S					
	Manual-soldering	360±8°C, timing 4-7S					
Relative Humidity	-	10	-	90	%RH		
Isolation Voltage	Input to output ≤3.0mA/1Min	4000	-	-	VAC		
Insulation Resistance	Input-Output@DC500V	50	-	-	МΩ		
Vibration	-	10-55Hz,10G,30Min, alongX,Y,Z					
Safety Class	-	CLASS I					
MTBF	-	MIL-HDBK-217F@25°C>300,000H					

EMC Characteristics			
Total Item	Sub Item	Test Standard	Class
	ESD	IEC/EN61000-4-2	Contact ±6KV Perf.Criteria B
	RS	IEC/EN61000-4-3	10V/m Perf.Criteria A
EMS	Surge	IEC/EN61000-4-5	Line to line ±2KV line to ground ±4KV Perf.Criteria B
	EFT	IEC/EN61000-4-4	±4KV Perf.Criteria B
	CS	IEC/EN61000-4-6	10Vr.m.s Perf.Criteria A

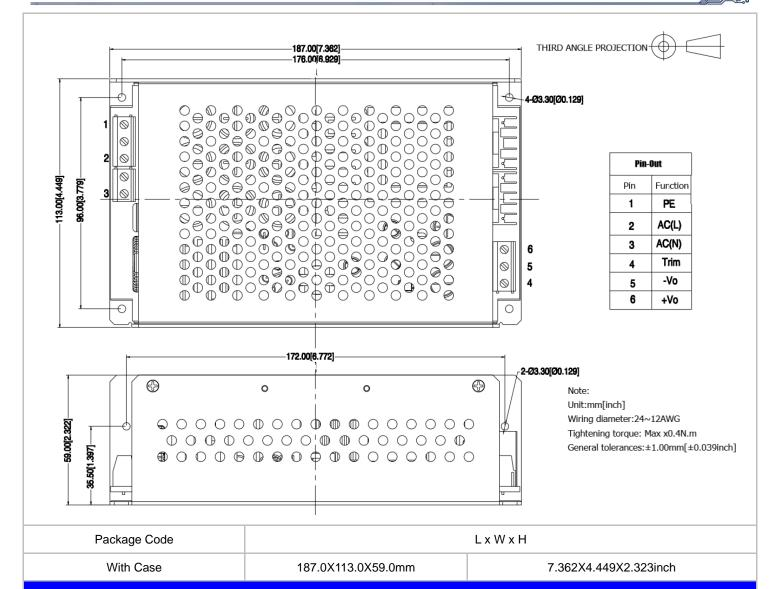
**Dimension and Pin out Specifications** 



### **AC/DC Switching Power Supply** DA120-1000SXXG1N4 Series







#### **Pin Definition**

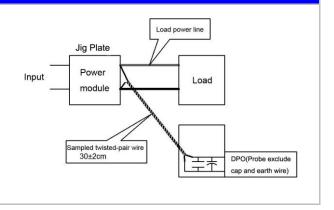
Pin-out	1	2	3	4	5	6
Single(S)	PE	AC(L)	AC(N)	Trim	-Vo	+Vo

Note: If the definition of pin is not in accordance with the model selection manual, please refer to the label on actual item.

#### Ripple& Noise Test: (Twisted Pair Method 20MHZ bandwidth)

#### Test Method:

- (1) 12# twisted pair to connect, Oscilloscope bandwidth set as 20MHz, 100M bandwidth probe, terminated with 0.1uF polypropylene capacitor and 10uF high frequency low resistance electrolytic capacitor in parallel, oscilloscope set as Sample pattern.
- (2) Input terminal connect to power supply, output terminal connect to electronic load through jig plate, Use 30cm±2 cm sampling line. Power line selected from corresponding diameter wire with insulation according to the flow of output current.



Version: A/4

Page 4 of 6

Date: 2020-07-17

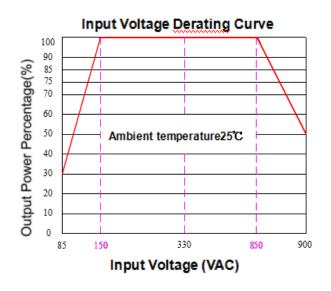


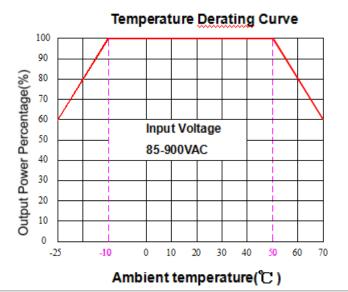
## AC/DC Switching Power Supply C€ RoHS ( RoHS ( RoHS ) ROHS DA120-1000SXXG1N4 Series





#### **Product Characteristic Curve**

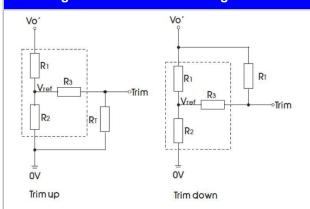




#### Note

- 1: Input Voltage should be derated base on Input Voltage Derating Curve when it is 85~150VAC/850~900VAC.
- 2: Our product is suitable to use under natural air cooling environment, if use it under closed condition, please contact with us.

#### The usage of Trim and Calculating Trim resistor values



Calculating Trim resistor values:

up: 
$$RT = \frac{aR_2}{R_2 - a} - R_3$$
  $a = \frac{Vref}{Vo' - Vref} \cdot R_1$ 

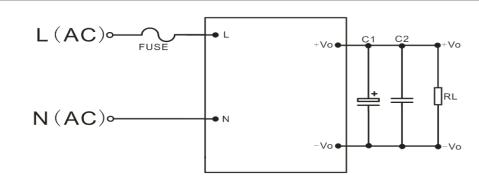
down: RT= 
$$\frac{aR_1}{R_1-a}$$
 -R3  $a = \frac{Vo'-Vref}{Vref} \cdot R_2$ 

RT= Trim Resistor value;

a= self-defined parameter, no actual meaning; Vo' is the actula voltage to increas or desearse;

Vout(VDC)	R1(KΩ)	R2(KΩ)	R3(KΩ)	Vref(V)
24	10.55	1.2	1	2.5
28	12.33	1.2	1	2.5
35	19.86	1.5	1	2.5

#### **Typical application circuit**





## AC/DC Switching Power Supply DA120-1000SXXG1N4 Series





Component	Component Name	Recommended Value		
FUSE	Fuse	6A/1000VAC, Necessary		
C1	High frequency electrolytic capacitor	10uF/50V		
C2	Ceramic capacitors	1uF/50V		

#### Note:

- 1. The product should be used under the specification range, otherwise it will cause permanent damage to it.
- 2. Product's input terminal should connect to fuse;
- 3.If the product is not worked under the load range(below the minimum load or beyond the load range), we cannot ensure that the performance of product is in accordance with all the indexes in this manual;
- 4.Unless otherwise specified, data in this datasheet are tested under conditions of **Ta=25°C**, **humidity<75%** when inputting nominal voltage and outputting rated load(pure resistance load);
- 5.All index testing methods in this datasheet are based on our Company's corporate standards
- 6. The performance indexes of the product models listed in this manual are as above, but some indexes of non-standard model products will exceed the above-mentioned requirements, please directly contact our technician for specific information;
- 7. We can provide customized product service;
- 8. The product specification may be changed at any time without prior notice.

Date: 2020-07-17

Version: A/4